

### **3MM FRONT SERVICE DIRECT VIEW LED PANEL**



The revolutionary Promotile Series features direct wall-mounting capabilities designed for the US market. The built-in strut system makes this panel easy to install and maintain. This intelligent design includes multiple access ports to carry signal and power. With no need for rear access, this system can be mounted virtually anywhere indoors.



Using the imperial system, designing your display is straightforward with each panel sized close to 1' X 4' (11.81" X 47.24"). The slim design is ideal for a diverse range of installations. It allows for the creation of configurations that fit numerous formats, including banner settings.



**3**MM PIXEL PITCH



Three methods of control are available - from simple (one input and one output) to advanced (multiple inputs to one display) and even more elaborate (16 inputs to 16 displays or large systems with multiple layers). Pairing your system allows you to map out images and manage layers. The open API allows for integration with many other integration control system.




#### COMPLETELY FRONT-SERVICEABLE

The front serviceable design allows you to easily service the system and handle each component, reducing the risk of damage.


Revel in the MEGAVIEWing experience with a 3mm pixel pitch and seamless image quality.



PART NUMBER	MV-4153				
MODULE					
PIXEL PITCH	3MM				
LED TYPE	SMD 1010 3-in-1 Black Face LED				
RESOLUTION	100X100 Per Module; 4 Modules Per Panel (Any Position), Direct PCB Mounting, No Wiring Harness for Signal				
MOUNTING	Magnetically Mounted Modules (Require vacuum tool to properly remove)				
CONNECTION	Dual Connection allowing for one type module for every position				
PANEL/TILE					
PANEL FRAME	Aluminum Casted end-caps with aluminum extrusions				
PANEL	Width: 1200MM (47.24") Height: 300MM (11.81")				
RESOLUTION	Width: 400 Height: 100 Total: 40000				
REFRESH RATE	3840H; Ideal for broadcast or where high refresh rate is required				
MOUNTING	Proprietary Direct Wall Mounting: a multi-hole array for easy wall mounting is built into the panel structure diagnosis				
SERVICEABILITY	Panel is completely front serviceable. LED modules are removable from the front and use no screws. Modules are magnetically mounted, power supply and all electronics are serviceable from the front.				
CONTROL					
CONTROL TYPE	MV Display Control: proprietary control system redundancy and calibration plus system diagnostics				
VIEWING ANGLE	H: 160°/V: 140°				
CERTIFICATIONS	ETL				
WEIGHT	13lbs				
IP RATING	IP 20 Indoor Use				
CONNECTOR	Power Con-Like Connector				
CONNECTOR	RJ45				
POWER	1.24 AMPS   144W @121V				
WARRANTY	3 years standard warranty. Extended warranties available only at time of purchase.				
	21 11 1/4"				

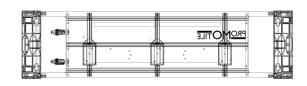







POWER AND SIGNAL ACCESS PORTS AND PLACEMENT PORTS









#### TWO BY FIVE

WIDTH 7.87 FEET 768 PIXELS HEIGHT 4.92 FEET 480 PIXELS

WEIGHT 130 LB

			- C
			- ED
P P			
	 PROMOTILE	PROMOTILE	- EP
			- 1°"
			1
PROMOTILE	PROMOTILE		

#### THREE BY SIX

WIDTH 11.81 FEET 1152 PIXELS HEIGHT 5.91 FEET 576 PIXELS

WEIGHT 234 LB



#### FOUR BY NINE

WIDTH 15.75 FEET 1536 PIXELS HEIGHT 8.86 FEET 864 PIXELS

WEIGHT 468LB